## ARTICULATION BOOM LIFT


## **SPECIFICATIONS**

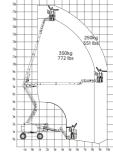
MODELS	AR16J-2	(AR52J-2)
Measurements	Metric	Imperial
Work Height Max.	17.9m	58'9"
Platform Height Max.	15.9m	52'2"
Horizontal Outreach	9.81m	32'2"
Up and Over Height	7.5m	24'7"
Platform Length	1.83m	6'
Platform Width	0.76m	2'6"
Stowed Length	7.91m	25'11"
Transport Length (jib tucked)	6.41m	21'
Overall Width	2.3m	7'7''
Stowed Height	2.24m	7'4''
Transport Height	2.76m	9'1"
Wheelbase	2.25m	7'5"
■ Ground Clearance	0.33m	1'1"
PRODUCTIVITY		
Platform Capacity (unrestricted)	260kg	573 lbs
Platform Capacity (restricted)	450kg	992 lbs
Max. Platform Occupancy	2(unrestricted)/3(restricted)	
Turntable Rotation	355°	355°
Drive Speed-Stowed	5km/h	3.1mph
Drive Speed-Raised	0.8km/h	0.5mph
Gradeability	45%	45%
Max. Wind Speed	12.5m/s	28mph
Turning Radius-Inside	2.9m	9'6"
Turning Radius-Outside	5.7m	18'8"
Max. Slope	5°/5°	5°/5°
Tire Type	Foam-filled	
Tire Models	315/55D20	
Ground Pressure, Tyres	438 kPa	63.5 psi
POWER		
Power Source	Kubota 18.2kW/24.4hp	
Fuel Tank Capacity	65L	17.2gal
HYDRAULIC SYSTEM		
Hydraulic Oil Volume	60L	15.9gal
WEIGHT	302	.5.7 941
Machine Weight	8,650kg	19,070 lbs
Waciline Weight	0,050kg	17,070 105

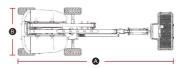
STANDARD FEATURES
Auto-leveling platform
Hydraulic rotating platform 180°
Full proportional joystick control
Descent alarm
Flashing beacons
Horn/Hour meter
Over-tilt protection system
Emergency stop button
Intelligent self-diagnosis function
Cylinder bellows
OTA remote upgrade
Dustproof components
Over-head anti-collision protection
Platform tool box

## OPTIONAL AC power to platform Platform work light Half-height mesh platform Platform auxiliary guardrail Platform storage rack

## **MACHINE SIZE**







Please contact LGMG or a local dealer for more details.

LGMG reserves the right to change technical data without prior notice. All photos and pictures in this brochure are for promotional purposes only.



