Articulating Boom Lift

AR20JE-2







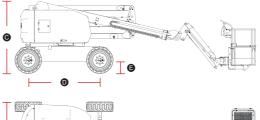
ARTICULATING BOOM LIFT

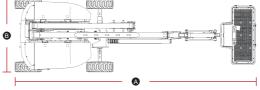
SPECIFICATIONS

MODELS	AR20)JE-2
Measurements	Metric	Imperial
Work Height Max.	21.58m	70'10''
Platform Height Max.	19.58m	64'3''
Horizontal Outreach	11.87m	38'11''
Up and Over Height	8.19m	26'10''
Platform Length	2.44m	8'
Platform Width	0.9m	2'11''
Stowed Length	9.42m	30'11''
Length-Transport (jib tucked)	7.63m	25'
Overall Width	2.5m	8'2"
© Stowed Height	2.46m	8'1"
Height-Transport	2.96m	9'9"
Wheelbase	2.51m	8'3"
6 Ground Clearance	0.4m	1'4''
PRODUCTIVITY		
Platform Capacity (unrestricted/restricted)	260/350kg	573/772 lbs
Max. Platform Occupancy	2 (unrestricted) / 3 (restricted)	
Turntable Rotation	360°	
Drive Speed-Stowed	5km/h	3.1mph
Drive Speed-Raised	0.8km/h	0.5mph
Gradeability	45	5%
Max. Wind Speed	12.5m/s	28mph
Turning Radius-Inside	3.5m	11'6''
Turning Radius-Outside	6.35m	20'10''
Max. Working Slope 4		/4°
Tires Type	Foam-filled Non-marking	
Tires Models		DD665
POWER		
Power Source	80V 228Ah	
HYDRAULIC SYSTEM		
	90L	23.8gal
HYDRAULIC SYSTEM	90L	23.8gal

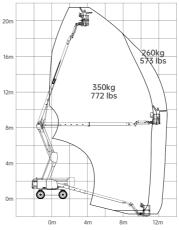
STANDARD FEATURES	
Auto-leveling platform	Emergency stop button
Hydraulic rotating platform 180°	Intelligent self-diagnosis function
Full proportional joystick control	Cylinder bellows
Descent alarm	OTA remote upgrade
Flashing beacons	Dustproof components
Horn/Hour meter	Over-head anti-collision protection
Over-tilt protection system	Platform tool box

OPTIONAL	
AC power to platform	Platform anti-collision module
Platform work light	Platform storage rack
Half-height mesh platform	





AR20JE-2 Working Range



Please contact LGMG or a local dealer for more details.

LGMG reserves the right to change technical data without prior notice. All photos and pictures in this brochure are for promotional purposes only.

